# abcam

# Product datasheet

# Recombinant Human TrkC protein (Fc Chimera) ab85599

## 2 图像

### 描述

产品名称 重组人TrkC蛋白(Fc Chimera)

纯**度** > 95 % SDS-PAGE.

表达系统 HEK 293 cells

Accession Q16288

**蛋白长度** Full length protein

无动物成分 No

性质 Recombinant

种属 Human

序列 Theoretical Sequence:

CPANCVCSKTEINCRRPDDGNLFPLLEGQDSGNSNGNANINI

**TDISRN** 

 $\verb|ITSIHIENWRSLHTLNAVDMELYTGLQKLTIKNSGLRSIQPR|$ 

AFAKNPHL

RYINLSSNRLTTLSWQLFQTLSLRELQLEQNFFNCSCDIRWM

QLWQEQGE

AKLNSQNLYCINADGSQLPLFRMNISQCDLPEISVSHVNLTV

REGDNAVI

TCNGSGSPLPDVDWIVTGLQSINTHQTNLNWTNVHAINLTLV

**NVTSEDNG** 

FTLTCIAENVVGMSNASVALTVYYPPRVVSLEEPELRLEHCI

**EFVVRGNF** 

PPTLHWLHNGQPLRESKIIHVEYYQEGEISEGCLLFNKPTHY

NNGNYTLI

AKNPLGTANQTINGHFLKEPFPESTDNFILFDEVSPTPPITV

THKPEEDG

SSNTKVDKKVEPKSCDKTHTCPPCPAPELLGGPSVFLFPPKP

**KDTLMISR** 

TPEVTCVVVDVSHEDPEVKFNWYVDGVEVHNAKTKPREEQYN

STYRVVSV

LTVLHQDWLNGKEYKCKVSNKALPAPIEKTISKAKGQPREPQ

VYTLPPSR

DELTKNQVSLTCLVKGFYPSDIAVEWESNGQPENNYKTTPPV

LDSDGSFF

1

**氨基酸** 1 to 428

额外的序列信息 Fused with the Fc region of Human IgG1 at the C-terminus.

#### 技术指标

Our Abpromise guarantee covers the use of ab85599 in the following tested applications.

The application notes include recommended starting dilutions; optimal dilutions/concentrations should be determined by the end user.

应用 Functional Studies

SDS-PAGE

形式 Lyophilized

#### 制备和贮存

稳定性和存储 Shipped at 4°C. Store at +4°C.

Constituents: PBS, 1% Human serum albumin, 10% Trehalose

复溶 Reconstitution: It is recommended that 0.5 ml of sterile phosphate-buffered saline be added to the

vial. Following reconstitution short-term storage at 4°C is recommended, and longer-term storage

of aliquots at -18 to -20°C. Repeated freeze thawing is not recommended.

#### 常规信息

功能 Receptor for neurotrophin-3 (NT-3). This is a tyrosine-protein kinase receptor. Known substrates

for the trk receptors are SHC1, PI-3 kinase, and PLCG1. The different isoforms do not have

identical signaling properties.

组织特异性 Widely expressed but mainly in nervous tissue. Isoform B is expressed at higher levels in adult

brain than in fetal brain.

序列相似性 Belongs to the protein kinase superfamily. Tyr protein kinase family. Insulin receptor subfamily.

Contains 2 lg-like C2-type (immunoglobulin-like) domains.

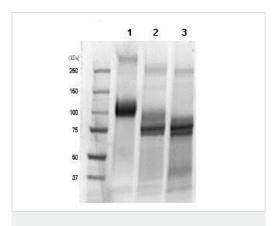
Contains 2 LRR (leucine-rich) repeats.

Contains 1 LRRCT domain.
Contains 1 protein kinase domain.

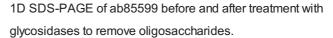
翻译后修饰 Ligand-mediated auto-phosphorylation.

细胞定位 Membrane.

## 图片



SDS-PAGE - Recombinant Human TrkC protein (Fc Chimera) (ab85599)



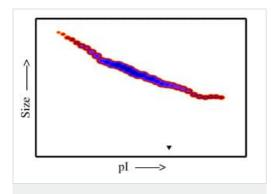
Lane 1: ab85599

Lane 2: ab85599 treated with PNGase F to remove potential N-linked glycans

Lane 3: ab85599 treated with a glycosidase cocktail to remove potential N- and O-linked glycans.

5 mg of protein was loaded per lane. Gel was stained with Deep Purple™.

Drop in MW after treatment with PNGase F indicates presence of N-linked glycans. Subsequent tightening of bands after treatment with glycosidase cocktail suggests the presence of O-linked glycans.



Functional Studies - Recombinant Human TrkC protein (Fc Chimera) (ab85599)

Densitometry of protein isoforms visualised by 2-DE.

The densitometry scan demonstrates the purified Human cell expressed protein exists in multiple isoforms, which differ according to their level of post-translational modification.

The triangle indicates the theoretical MW and pl of the protein.

Please note: All products are "FOR RESEARCH USE ONLY. NOT FOR USE IN DIAGNOSTIC PROCEDURES"

## Our Abpromise to you: Quality guaranteed and expert technical support

- Replacement or refund for products not performing as stated on the datasheet
- Valid for 12 months from date of delivery
- Response to your inquiry within 24 hours
- We provide support in Chinese, English, French, German, Japanese and Spanish
- Extensive multi-media technical resources to help you
- · We investigate all quality concerns to ensure our products perform to the highest standards

If the product does not perform as described on this datasheet, we will offer a refund or replacement. For full details of the Abpromise, please visit <a href="https://www.abcam.cn/abpromise">https://www.abcam.cn/abpromise</a> or contact our technical team.

## Terms and conditions

• Guarantee only valid for products bought direct from Abcam or one of our authorized distributors