abcam

Product datasheet

Anti-Sarcomeric Alpha Actinin antibody ab113086

4 图像

概述

产品名称 Anti-Sarcomeric Alpha Actinin抗体

描述 兔多克隆抗体to Sarcomeric Alpha Actinin

宿主 Rabbit

经测试应用 适用于: WB, IHC-P, ICC/IF

种属反应性 与反应: Human

预测可用于: Mouse, Rat, Monkey, Zebrafish

免疫原 Recombinant Human Sarcomeric Alpha Actinin.

阳性对照 Human Heart and Skeletal Muscle tissues; A431 and H1299 whole cell lysates; HeLa cells.

常规说明 The Life Science industry has been in the grips of a reproducibility crisis for a number of years.

> Abcam is leading the way in addressing this with our range of recombinant monoclonal antibodies and knockout edited cell lines for gold-standard validation. Please check that this product meets

your needs before purchasing.

If you have any questions, special requirements or concerns, please send us an inquiry and/or contact our Support team ahead of purchase. Recommended alternatives for this product can be

found below, along with publications, customer reviews and Q&As

性能

形式 Liquid

存放说明 Shipped at 4°C. Upon delivery aliquot and store at -20°C. Avoid repeated freeze / thaw cycles.

存储溶液

Preservative: 0.01% Thimerosal (merthiolate)

Constituents: Tris glycine, 10% Glycerol (glycerin, glycerine)

纯度 Protein A purified

克隆 多克隆 同种型 lqG

应用

Abpromise™承诺保证使用ab113086于以下的经测试应用

"应用说明"部分下显示的仅为推荐的起始稀释度;实际最佳的稀释度/浓度应由使用者检定。

| 应用 | Ab评论 | 说明 |
|--------|------|--|
| WB | | 1/500 - 1/3000. Predicted molecular weight: 104 kDa. |
| IHC-P | | Use a concentration of 10 μg/ml. |
| ICC/IF | | 1/100 - 1/200. |

靶标

功能 F-actin cross-linking protein which is thought to anchor actin to a variety of intracellular structures.

This is a bundling protein.

组织**特异性** Expressed in both skeletal and cardiac muscle.

疾病相关 Defects in ACTN2 are the cause of cardiomyopathy dilated type 1AA (CMD1AA) [MIM:612158].

Dilated cardiomyopathy is a disorder characterized by ventricular dilation and impaired systolic function, resulting in congestive heart failure and arrhythmia. Patients are at risk of premature

death.

序列相似性 Belongs to the alpha-actinin family.

Contains 1 actin-binding domain.

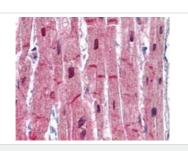
Contains 2 CH (calponin-homology) domains.

Contains 2 EF-hand domains. Contains 4 spectrin repeats.

细胞定位 Cytoplasm > myofibril > sarcomere > Z line. Colocalizes with MYOZ1 and FLNC at the Z-lines of

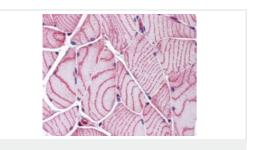
skeletal muscle.

图片



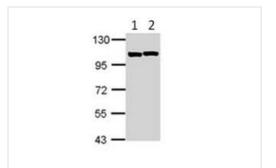
Immunohistochemistry (Formalin/PFA-fixed paraffinembedded sections) - Anti-Sarcomeric Alpha Actinin antibody (ab113086)

ab113086 at 10 μ g/ml staining Sarcomeric Alpha Actinin in Formalin-fixed, Paraffin-embedded Human Heart tissue by Immunohistochemistry.



Immunohistochemistry (Formalin/PFA-fixed paraffinembedded sections) - Anti-Sarcomeric Alpha Actinin antibody (ab113086)

ab113086 at 10 μ g/ml staining Sarcomeric Alpha Actinin in Formalin-fixed, Paraffin-embedded Human Skeletal muscle tissue by Immunohistochemistry.



Western blot - Anti-Sarcomeric Alpha Actinin antibody (ab113086)

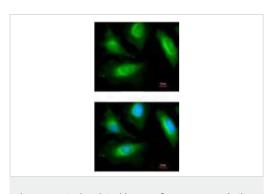
All lanes : Anti-Sarcomeric Alpha Actinin antibody (ab113086) at 1/1000 dilution

Lane 1: A431 whole cell lysate
Lane 2: H1299 whole cell lysate

Lysates/proteins at 30 µg per lane.

Predicted band size: 104 kDa

7.5% SDS PAGE.



Immunocytochemistry/ Immunofluorescence - Anti-Sarcomeric Alpha Actinin antibody (ab113086) <u>ab112086</u> at 1/200 dilution staining Sarcomeric Alpha Actinin in Paraformaldehyde-fixed HeLa cells by Immunofluorescence. The lower image is merged with DNA probe.

 $\textbf{Please note:} \ \ \textbf{All products are "FOR RESEARCH USE ONLY. NOT FOR USE IN DIAGNOSTIC PROCEDURES"}$

Our Abpromise to you: Quality guaranteed and expert technical support

- Replacement or refund for products not performing as stated on the datasheet
- Valid for 12 months from date of delivery
- Response to your inquiry within 24 hours
- We provide support in Chinese, English, French, German, Japanese and Spanish
- Extensive multi-media technical resources to help you
- We investigate all quality concerns to ensure our products perform to the highest standards

If the product does not perform as described on this datasheet, we will offer a refund or replacement. For full details of the Abpromise, please visit https://www.abcam.cn/abpromise or contact our technical team.

Terms and conditions

· Guarantee only valid for products bought direct from Abcam or one of our authorized distributors