abcam

Product datasheet

Anti-Angiopoietin 4 antibody ab87877

3 图像

概述

产品名称 Anti-Angiopoietin 4抗体

描述 山羊多克隆抗体to Angiopoietin 4

宿主 Goat

经测试应用 适用于: Sandwich ELISA, IHC-P

种属反应性 与反应: Human

免疫原 Synthetic peptide: CPPGPEVSRD SNTLQRESLA NPLHLGKLPT QQV, corresponding to amino

acids 55-87 of Human Angiopoietin 4

阳性对照 Human liver and lung sections

常规说明

The Life Science industry has been in the grips of a reproducibility crisis for a number of years.

Abcam is leading the way in addressing this with our range of recombinant monoclonal antibodies and knockout edited cell lines for gold-standard validation. Please check that this product meets

your needs before purchasing.

If you have any questions, special requirements or concerns, please send us an inquiry and/or contact our Support team ahead of purchase. Recommended alternatives for this product can be

found below, along with publications, customer reviews and Q&As

性能

形式 Liquid

存放说明 Shipped at 4°C. Upon delivery aliquot and store at -20°C or -80°C. Avoid repeated freeze / thaw

cycles.

存储溶液 pH: 7.20

Preservative: 0.1% Sodium azide Constituents: 0.1% BSA, PBS

纯**度** Immunogen affinity purified

克隆 多克隆

同种型 IgG

应用

1

The Abpromise guarantee

Abpromise™承诺保证使用ab87877于以下的经测试应用

"应用说明"部分下显示的仅为推荐的起始稀释度;实际最佳的稀释度/浓度应由使用者检定。

应用	Ab评论	说明
Sandwich ELISA		Use a concentration of 1 µg/ml. For sandwich ELISA, use this antibody as Capture at 1 µg/ml with ab93657 as Detection
IHC-P		1/250.

靶标

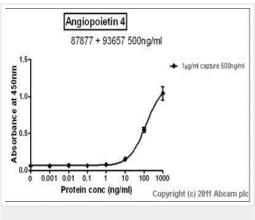
功能 Binds to tyrosine-protein kinase receptor TIE2 and activates it.

组织**特异性** Highly expressed in the lung with much lower levels found in other tissues.

序列相似性 Contains 1 fibringen C-terminal domain.

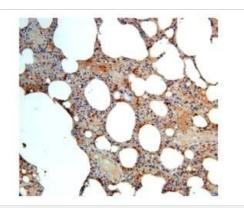
细**胞定位** Secreted.

图片



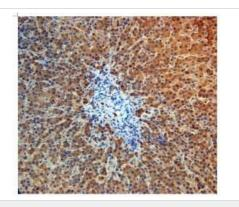
Sandwich ELISA - Anti-Angiopoietin 4 antibody (ab87877)

Standard Curve for Angiopoietin 4 dilution range 1pg/ml to 1ug/ml using Capture Antibody Goat polyclonal to Angiopoietin 4 (ab87877) at 1ug/ml and Detector Antibody Rabbit polyclonal to Angiopoietin 4 (ab93657) at 0.5ug/ml



Immunohistochemistry (Formalin/PFA-fixed paraffinembedded sections) - Anti-Angiopoietin 4 antibody (ab87877)

Immunohistochemistry on paraffin sections of human lung using ab87877 at 1/250 dilution.



Immunohistochemistry (Formalin/PFA-fixed paraffinembedded sections) - Anti-Angiopoietin 4 antibody (ab87877)

Immunohistochemistry on paraffin sections of human liver using ab87877 at 1/250 dilution.

Please note: All products are "FOR RESEARCH USE ONLY. NOT FOR USE IN DIAGNOSTIC PROCEDURES"

Our Abpromise to you: Quality guaranteed and expert technical support

- Replacement or refund for products not performing as stated on the datasheet
- Valid for 12 months from date of delivery
- Response to your inquiry within 24 hours
- We provide support in Chinese, English, French, German, Japanese and Spanish
- Extensive multi-media technical resources to help you
- · We investigate all quality concerns to ensure our products perform to the highest standards

If the product does not perform as described on this datasheet, we will offer a refund or replacement. For full details of the Abpromise, please visit https://www.abcam.cn/abpromise or contact our technical team.

Terms and conditions

•	Guarantee only valid for products bought direct from Abcam or one of our authorized distributors				