# abcam

# Product datasheet

# Human RANTES ELISA Kit ab100633

★★★★★ 1 Abreviews 6 References 4 图像

### 概述

产品名称 人RANTES ELISA试剂盒

检**测方法** Colorimetric

样**品**类型 Cell culture supernatant, Serum, Plasma

检测类型 Sandwich (quantitative)

**灵敏度** < 3 pg/ml

**范围** 2.74 pg/ml - 2000 pg/ml

回收率 97 %

特定样本回收率

样品类型	平均%	范围
Cell culture supernatant	102.6	87% - 108%
Serum	96.74	85% - 104%
Plasma	94.76	84% - 103%

实验步骤 Multiple steps standard assay

种属反应性 与反应: Human

产品概述 Abcam's RANTES Human ELISA (Enzyme-Linked Immunosorbent Assay) kit is an *in vitro* 

enzyme-linked immunosorbent assay for the quantitative measurement of Human RANTES in

serum, plasma, and cell culture supernatants.

This assay employs an antibody specific for Human RANTES coated on a 96-well plate. Standards and samples are pipetted into the wells and RANTES present in a sample is bound to the wells by the immobilized antibody. The wells are washed and biotinylated anti-Human RANTES antibody is added. After washing away unbound biotinylated antibody, HRP-conjugated streptavidin is pipetted to the wells. The wells are again washed, a TMB substrate solution is added to the wells and color develops in proportion to the amount of RANTES bound. The Stop Solution changes the color from blue to yellow, and the intensity of the color is measured at 450

nm.

说明 Optimization may be required with urine samples.

平台 Microplate

1

#### 存放说明

Store at -20°C. Please refer to protocols.

组 <b>件</b>	1 x 96 tests
20X Wash Buffer	1 x 25ml
300X HRP-Streptavidin Concentrate	1 x 200µl
5X Assay Diluent B	1 x 15ml
Assay Diluent A	1 x 30ml
Biotinylated anti-Human RANTES	2 vials
RANTES Microplate (12 x 8 wells)	1 unit
Recombinant Human RANTES Standard (lyophilized)	2 vials
Stop Solution	1 x 8ml
TMB One-Step Substrate Reagent	1 x 12ml

功能

Chemoattractant for blood monocytes, memory T-helper cells and eosinophils. Causes the release of histamine from basophils and activates eosinophils. Binds to CCR1, CCR3, CCR4 and CCR5. One of the major HIV-suppressive factors produced by CD8+ T-cells. Recombinant RANTES protein induces a dose-dependent inhibition of different strains of HIV-1, HIV-2, and simian immunodeficiency virus (SIV). The processed form RANTES(3-68) acts as a natural chemotaxis inhibitor and is a more potent inhibitor of HIV-1-infection. The second processed form RANTES(4-68) exhibits reduced chemotactic and HIV-suppressive activity compared with RANTES(1-68) and RANTES(3-68) and is generated by an unidentified enzyme associated with monocytes and neutrophils.

组织特异性

T-cell and macrophage specific.

序列相似性

Belongs to the intercrine beta (chemokine CC) family.

翻译后修饰

N-terminal processed form RANTES(3-68) is produced by proteolytic cleavage, probably by

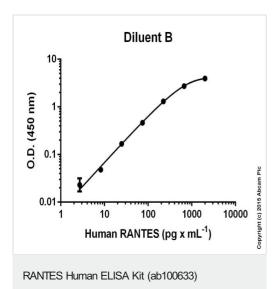
DPP4, after secretion from peripheral blood leukocytes and cultured sarcoma cells. The identity of the O-linked saccharides at Ser-27 and Ser-28 are not reported in

PubMed:1380064. They are assigned by similarity.

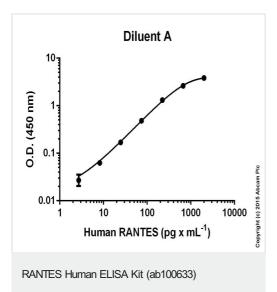
细胞定位

Secreted.

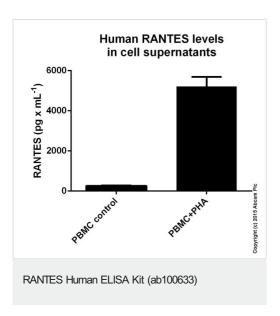
## 图片



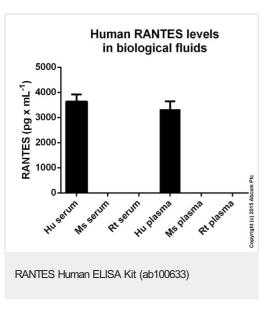
Standard curve: mean of duplicates (+/- SD) with background reads subtracted



Standard curve: mean of duplicates (+/- SD) with background reads subtracted



RANTES measured in cell supernatants showing quantity (pg) per mL of tested sample. Samples were diluted 1-8 fold.



RANTES measured in biological fluids showing quantity (pg) per mL of tested sample. Samples were diluted 6-54 fold.

Please note: All products are "FOR RESEARCH USE ONLY. NOT FOR USE IN DIAGNOSTIC PROCEDURES"

# Our Abpromise to you: Quality guaranteed and expert technical support

- · Replacement or refund for products not performing as stated on the datasheet
- · Valid for 12 months from date of delivery
- Response to your inquiry within 24 hours
- We provide support in Chinese, English, French, German, Japanese and Spanish
- Extensive multi-media technical resources to help you
- We investigate all quality concerns to ensure our products perform to the highest standards

If the product does not perform as described on this datasheet, we will offer a refund or replacement. For full details of the Abpromise, please visit <a href="https://www.abcam.cn/abpromise">https://www.abcam.cn/abpromise</a> or contact our technical team.

#### Terms and conditions

•	Guarantee only valid for products bought direct from Abcam or one of our authorized distributors				
		5			