abcam

Product datasheet

WST-8 Assay Kit (Cell Proliferation) ab65475

20 References 4 图像

概述

产品名称 WST-8 Assay试剂盒(Cell Proliferation)

检测方法 Colorimetric

样品类型 Adherent cells, Suspension cells

检测类型 Quantitative

检测时间 4h 00m

产品概述 WST-8 Assay Kit ab65475 (previously called WST-1 Assay Kit) is an alternative version of <u>ab65473</u>, our most popular WST-1 Assay Kit (which is also supplied as a ready-to-use reagent ab155902). This kit uses a different WST-8 analog, and also contains a stop solution.

The WST-8 assay provides by far the easiest and most sensitive means for performing a quantitative cell proliferation assay, cell viability assay, or cytotoxicity assay in mammalian cells.

The WST-8 assay protocol is based on the cleavage of the tetrazolium salt to formazan by cellular mitochondrial dehydrogenase. The amount of the dye generated by activity of dehydrogenase is directly proportional to the number of living cells. The formazan dye produced by viable cells can be quantified by microplate reader by measuring the absorbance of the dye solution at 440 nm.

The WST-8 assay protocol is very simple:

- add the WST-8 assay reagent to the cell culture media and incubate for between 0.5 and 4 hrs
- shake the plate to mix the contents
- analyze the amount of formazan dye produced by measuring the absorbance at 440 nm This kit contains an optional stop solution to stop the production of formazan dye.

This product is manufactured by BioVision, an Abcam company and was previously called K302 Quick Cell Proliferation colorimetric Assay Kit Plus. K302-2500 is the same size as the 2500 test size of ab65475.

The WST-8 assay is add-and-read, and requires no washing, harvesting, or solubilization steps. It is faster, stable, and more sensitive than MTT, XTT, MTS based assays. The assay correlates well with the [3H]-thymidine incorporation assay.

Review our <u>cell health assays guide</u> to learn more about our other <u>cell viability</u>, <u>cytotoxicity</u> and <u>cell proliferation</u> assay kits.

说明

平台

Microplate reader

1

性能

存放说明

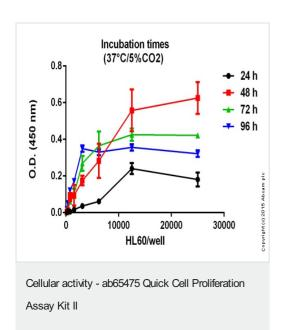
Store at -20°C. Please refer to protocols.

组 件	500 tests	2500 tests
Electrocoupling Solution	1 x 5ml	1 x 25ml
Stop Solution IV	1 x 5ml	1 x 25ml
WST Reagent I	1 vial	5 vials

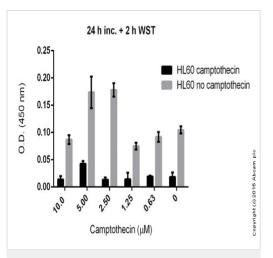
相关性

Cell proliferation is the multiplication or reproduction of cells, as a result of cell growth and cell division, resulting in the expansion of a cell population.

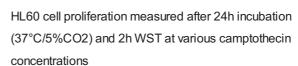
图片

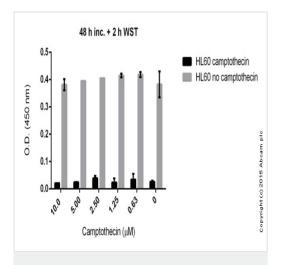


Mitochondrial dehydrogenases checked in various cell concentrations at different incubation times (2h WST for each condition)



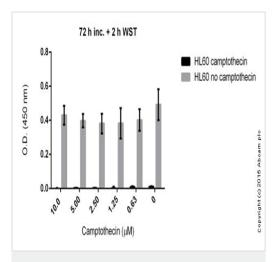
Cellular activity - ab65475 Quick Cell Proliferation Assay Kit II





Cellular activity - ab65475 Quick Cell Proliferation Assay Kit II

HL60 cell proliferation measured after 48h incubation (37°C/5%CO2) and 2h WST at various camptothecin concentrations



Cellular activity - ab65475 Quick Cell Proliferation Assay Kit II

HL60 cell proliferation measured after 72h incubation (37°C/5%CO2) and 2h WST at various camptothecin concentrations

Our Abpromise to you: Quality guaranteed and expert technical support

- · Replacement or refund for products not performing as stated on the datasheet
- · Valid for 12 months from date of delivery
- · Response to your inquiry within 24 hours
- We provide support in Chinese, English, French, German, Japanese and Spanish
- Extensive multi-media technical resources to help you
- · We investigate all quality concerns to ensure our products perform to the highest standards

If the product does not perform as described on this datasheet, we will offer a refund or replacement. For full details of the Abpromise, please visit https://www.abcam.cn/abpromise or contact our technical team.

Terms and conditions

· Guarantee only valid for products bought direct from Abcam or one of our authorized distributors