abcam

Product datasheet

Amylase Assay Kit (Colorimetric) ab102523

★★★★★ <u>1 Abreviews</u> <u>51 References</u> 5 图像

概述	
----	--

产 品名称	Amylase Assay试剂 盒 (Colorimetric)
检测方法	Colorimetric
样 品 类型	Cell culture supernatant, Urine, Serum, Tissue Extracts, Cell culture media
检测类型	Enzyme activity (quantitative)
灵敏度	> 0.2 mU/well
检测时间	0h 40m
种属反应性	与反应: Mammals, Other species
产品概述	Amylase Assay Kit (Colorimetric) ab102523 detects activity of α -amylase through a two-step reaction.
	In the amylase assay protocol, alpha-Amylase will cleave the substrate ethylidene-pNP-G7 to produce smaller fragments that are eventually modified by alpha-glucosidase. This causes the release of a chromophore that can then be measured at OD = 405 nm.
	The assay can detect α -amylase content as low as 0.2 mU.
	Amylase assay protocol summary:
	- add samples and standards to wells
	- add reaction mix
	- analyze with a microplate reader every 2-3 min for 30-60 min
说 明	This product is manufactured by BioVision, an Abcam company and was previously called K711 Amylase Activity Colorimetric Assay Kit. K711-100 is the same size as the 100 test size of ab102523.
	Amylases are enzymes that break starch down to sugar molecules. α -amylase is the major form of amylase found in humans and other mammals as well as an enzyme present in seeds, or in fungi (baker's yeast for instance). α -amylase is a calcium metalloenzyme, completely unable to function in the absence of calcium. In human physiology, both the salivary and pancreatic amylases are major digestive enzymes.
平台	Microplate reader

存放说明

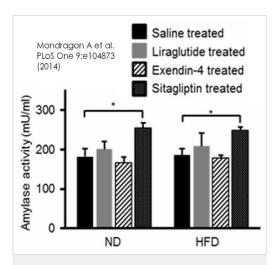
Store at -20°C. Please refer to protocols.

组 件	100 tests
Amylase Assay Buffer	1 x 55ml
Amylase Positive Control	1 vial
Amylase Substrate Mix	1 x 5ml
Nitrophenol Standard	1 x 150µl

相关性

Amylases are enzymes that break starch down to sugar molecules. Alpha-amylase is the major form of amylase found in humans and other mammals as well as an enzyme present in seeds, or in fungi (baker's yeast for instance). Alpha-amylase is a calcium metalloenzyme, completely unable to function in the absence of calcium. In human physiology, both the salivary and pancreatic amylases are major digestive enzymes. Increased enzyme levels in humans are associated with salivary trauma; mumps due to inflammation of the salivary glands, pancreatitis and renal failure. A simple, direct and automation-ready procedure for measuring alpha-amylase activity is, therefore, very desirable.

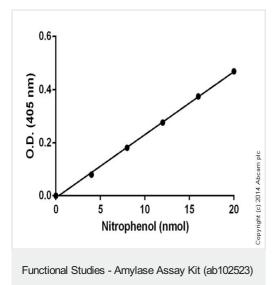
图片



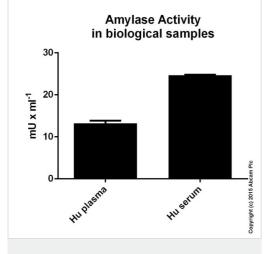
Functional Studies - Amylase Assay Kit (ab102523)

Image from Mondragon A et al., PLoS One. 2014;9(8):e104873. Fig 3.; doi: 10.1371/journal.pone.0104873. Reproduced under the Creative Commons license http://creativecommons.org/licenses/by/4.0/ Plasma amylase levels were measured (using ab102523) after 75 days treatment with saline or one of three drugs. ND, normal chow diet; HFD, high fat diet. $p \le 0.05$, *; $p \le 0.01$, **, n = 3-7 mice.

There were no statistically significant changes in plasma amylase activity in mice that were administered with two of the drugs vs mice administered saline. However, administration of the third to animals on normal diet led to a 1.4-fold increase in amylase activity ($p \le 0.01$, n = 3 per group) and a 1.3- fold increase in mice on a high fat diet ($p \le 0.01$, n = 4 per group).

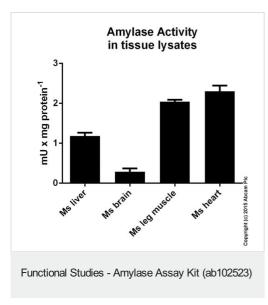


Standard curve: mean of duplicates (+/- SD) with background reads subtracted



Functional Studies - Amylase Assay Kit (ab102523)

Amylase activity measured in biological fluids showing activity (mU) per mL of tested sample. Samples were diluted 2 fold.



General Studies - Amylase Assay Kit (ab102523)

Sample Test

Amylase activity measured in tissue lysates showing activity

Protein concentration for samples varied from 16 mg/mL to 50

(mU) per mg of extracted protein.

mg/mL. Samples were diluted 2 fold.

Please note: All products are "FOR RESEARCH USE ONLY. NOT FOR USE IN DIAGNOSTIC PROCEDURES"

Our Abpromise to you: Quality guaranteed and expert technical support

- Replacement or refund for products not performing as stated on the datasheet
- Valid for 12 months from date of delivery
- Response to your inquiry within 24 hours
- We provide support in Chinese, English, French, German, Japanese and Spanish
- Extensive multi-media technical resources to help you
- · We investigate all quality concerns to ensure our products perform to the highest standards

If the product does not perform as described on this datasheet, we will offer a refund or replacement. For full details of the Abpromise, please visit <u>https://www.abcam.cn/abpromise</u> or contact our technical team.

Terms and conditions

• Guarantee only valid for products bought direct from Abcam or one of our authorized distributors

4